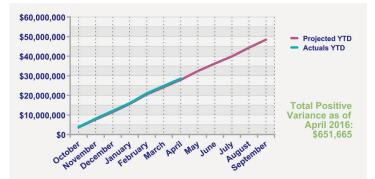
Round Rock by the Numbers FY 2015/16 – Second Quarter – 3/31/16

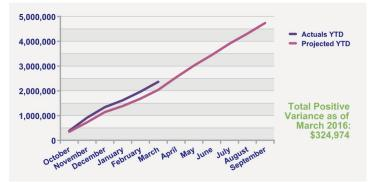
Sales Tax Actuals vs. Projections - Gen Fund Only



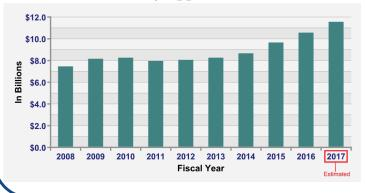
General Fund Revenues



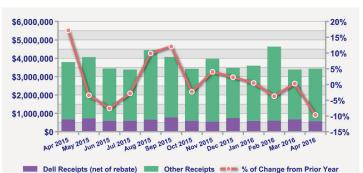
HOT Revenues

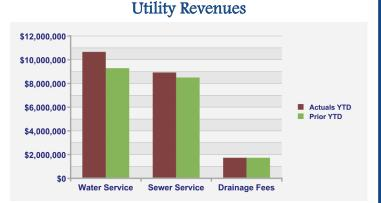


Preliminary Apprasial Values

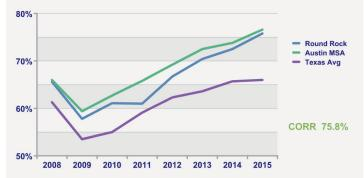


Rolling 12 Month - General Fund Sales Tax





Hotel Occupancy Rates



Notes & Comments

- Preliminary taxable values have been released by WCAD and TCAD. Early estimates indicate approximately \$150 million in new property value and an increase in total taxable value to \$11.5 billion from \$10.5 billion in 2015.
- Winter sewer consumption for the average residential customer increased from 5,600 to 5,800 gallons per month. The 5,600 gallon average was the lowest on record.
- Local economy and retail sales remain strong in the 2nd fiscal quarter resulting in better than projected sales tax collections and HOT revenues.
- Dell sales tax collections are still declining, but are within projections.

Round Rock by the Numbers FY 2015/16 – Annual Facts

1.1.1.0

Tax Information		2015/16	2014/15
Population		113,968	110,800
Property Tax Rate	\$	0.41465	0.41465
M&O .25446 Debt	.16	019	
Average Home Value	\$	216,594	198,578
Taxable Property Value (billions)	\$	10.2	9.6
Property Tax per Capita	\$	377.84	336
Taxing Entities			
CORR tax		\$	0.41
Williamson County tax		\$	0.44
RRISD tax		\$	1.34
ACC tax		\$	0.09
Upper Brushy Creek tax		\$	0.02
Total Tax Rate (includes CORR)		\$	2.31

Debt Information	1				
GO Bond Rating:	S & P	AA+			
	Moody's	Aa1			
Outstanding as of 9/30/2015 (millions)					
GO & CO Bonds	\$	187.6			
Utility / Drainage	\$	78.1 / 8			
HOT	\$	5.7			
Sports Center	\$	7.5			
Туре В	\$	11.9 + 13 (SIB)			

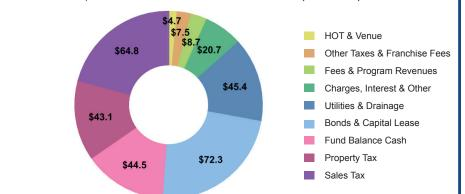
City Employees

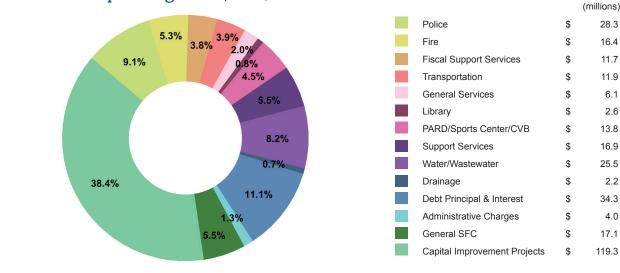
FTEs	891.25	Dept Total
Sworn Police	163	236.5
Firefighters	136	140

Top 10 Property Taxpayers (sorted by rank as of Dec 2015)

Dell Computer Holdings, LP CPG Round Rock, LP (Preimum Outlets) Seton Healthcare Dell Computer Corp. Baltgem Development Group (La Frontera Village) Columbia / St. Davids Healthcare CMF 15 Portfolio, LLC (Colonial Grand Aprt) Oncor Electric Delivery Co. Las Brisas Luxury Apartment Homes, LLP FST La Frontera LLC (La Frontera @ Hesters Xing)

Total City Revenues 2015/16 (millions)





Total Adopted Budget 2015/16 - \$311.7 million