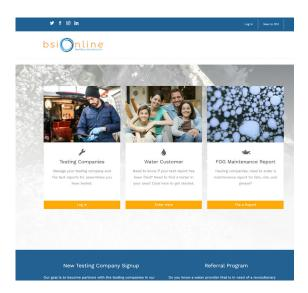
WELCOME TO BSI ONLINE





- · BSI sends courtesy test due reminder emails to the last tester of record, if available.
- · Past test history and receipts are maintained by BSI at no additional cost to you.
- · BSI tracks the expiration dates of licenses and test gauge calibrations.
- These added features aim to help you stay organized and up to date with customers, reports, and testing credentials!





- · Go to bsionline.com and click the Sign up button.
- Create username, password* and company profile.
- · Login to add testers and test kits under the "manage" tab.
- Upload or send copies of all applicable licenses and test gauge calibrations for all testers to BSI.

*Usernames and passwords are case sensitive. Please choose something secure, but also something you'll remember.



The most unique feature of BSI Online is you, the tester, will be submitting test reports online via bsionline.com.

This will be done by obtaining the customer confirmation number (CCN) from your water customer. The CCN is listed on the top right of their annual notification letter and does not change.

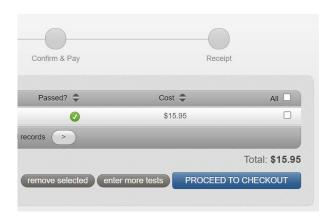
WELCOME TO BSI ONLINE



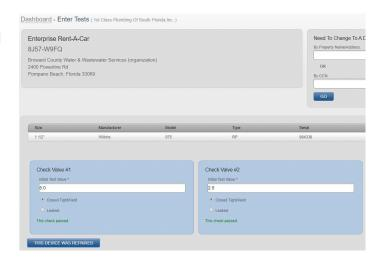


LOGIN/ ENTER TEST

- Enter the CCN or address (address will only work if you are the last tester of record listed in BSI Online).
- · Hit "Go" in blue.
- · Click on assembly you wish to enter test for.
- · Select "Enter Test" in orange.
- · Enter date of test, hit "Go" in blue.
- · Enter appropriate readings.
- · Select tester who performed the test.
- · Select the test gauge used.
- · Add any comments. Verify pass/fail.
- · Click "Add to Cart" in orange.



**You can set up a balance by adding a balance online with a credit card or sending us a check.





- A key provision to BSI Online is there will be a filing fee per test report submitted.
- · Click "Proceed to Checkout" from property screen or "Cart" on the red ribbon.
- Ensure the tests you want to submit are in your cart.
- · Click "Proceed to Checkout" in blue.
- Enter credit card information or select "Use My Balance", then press "Checkout".
- · Confirm items and click "Process".
- · Your test(s) have been submitted!